# JYJE1572 µPower, Ultra-Small 32.768 kHz ±50 ppm Oscillator



#### Features

- 32.768 kHz µPower oscillator
- ±10 PPM Initial tolerance, ±50 ppm over temperature
- Smallest Footprint: 1.2 mm<sup>2</sup>
  - 1.5 x 0.8 mm CSP
  - No external bypass cap required
  - Output drives multiple loads and eliminates discrete XTALs
- Improved stability reduces system power with fewer network timekeeping updates
- Ultra-low power: 4.5 µA
- Supply voltage range: 1.62V to 3.63V
- Operating temperature ranges: -40°C to +85°C
- Pb-free, RoHS and REACH compliant

# **Electrical Specifications**

#### Table 1. Electrical Characteristics

Conditions: Min/Max limits are over temperature, Vdd = 1.8V ±10%, unless otherwise stated. Typicals are at 25°C and Vdd = 1.8V.

Parameter	Symbol	Min.	Тур.	Max.	Unit	Condition
			Fr	equency ar	nd Stability	
Output Frequency	F <sub>OUT</sub>		32.768		kHz	
Total Frequency Stability <sup>[1]</sup>	F_stab	-10	1	10	ppm	T <sub>A</sub> = 25°C
		-50		50	ppm	$T_A = -40^{\circ}C$ to $+85^{\circ}C$
First Year Frequency Aging	F_aging		±1		ppm	T <sub>A</sub> = 25°C
			-	Jitter Perfo	ormance	
Period Jitter	PJ		2.5	4	ns <sub>RMS</sub>	Cycles = 10,000, Per JEDEC standard 65B
			Supply Volt	tage and Cu	urrent Cons	sumption
Operating Supply Voltage	Vdd	1.62	1.8	3.63	V	
No Load Supply Current	ldd		4	5.3	μA	Vdd = 1.8V
Start-up Time at Power-up	t_start		135	300	ms	Measured when supply reaches 90% of final Vdd, to the first output pulse.
			Opera	ating Temp	erature Rai	nge
Operating Temperature Range	Op_Temp	-40		85	°C	
				LVCMOS	Output	
Output Rise/Fall Time	tr, tf		9	20	ns	10-90% (Vdd), 15 pF Load.
Output Clock Duty Cycle	DC	45		55	%	
Output Voltage High	VOH	90%			Vdd	I <sub>OH</sub> = -1 μA
Output Voltage Low	VOL			10%	Vdd	I <sub>OL</sub> = 1 μA

Note:

1. Relative to 32.768 kHz, includes initial tolerance, over temp stability, 3x reflow, Vdd range, board-level underfill, and 20% load variation. Tested with Agilent 53132A frequency counter. Measured with 100 ms gate time for accurate frequency measurement.

# Applications

- Health and wellness monitors
- Wireless connectivity sleep clock
- ULP input devices
- RTC reference clock



#### Table 2. Pin Description

CSP Pin	Symbol	I/O	Functionality
1	NC	Internal Test	No Connect. Leave floating. Pin 1 is for internal testing and is designed to be left floating.
2	CLK Out	OUT	32.768 kHz, LVCMOS compatible output. Drive strength is sufficient to drive multiple low-power loads.
3	Vdd	Power Supply	Operates from nominal supply voltages between 1.8V to 3.3V. Under normal operating conditions, Vdd does not require external bypass/decoupling capacitor(s). JYJE1572 includes on-chip filtering capacitors.
4	GND	Power Supply Ground	Connect to ground.

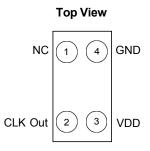


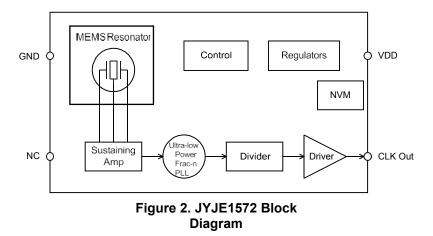
Figure 1. Pin Assignment

#### Table 3. Absolute Maximum Limits

Attempted operation outside the absolute maximum ratings may cause permanent damage to the part. Actual performance of the IC is only guaranteed within the operational specifications, not at absolute maximum ratings.

Parameter	Test Condition	Value	Unit		
Continuous Power Supply Voltage Range (Vdd)		-0.5 to 4.0	V		
Continuous Maximum Operating Temperature Range		105	°C		
Short Duration Maximum Operating Temperature Range	≤ 30 minutes	125	°C		
Human Body Model (HBM) ESD Protection	JESD22-A114	2000	V		
Charge-Device Model (CDM) ESD Protection	JESD22-C101	750	V		
Machine Model (MM) ESD Protection	JESD22-A115	300	V		
Latch-up Tolerance	L	JESD78 Compliant			
Mechanical Shock Resistance	Mil 883, Method 2002	20,000	g		
Mechanical Vibration Resistance	Mil 883, Method 2007	70	g		
1508 CSP Junction Temperature		150	°C		
Storage Temperature		-65 to 150	°C		

# System Block Diagram





### Description

The JYJE1572 is an ultra-small, micropower, 32.768 kHz oscillator in a CSP-4 package. Typical supply current is 4.5  $\mu A$  under no load condition.

JYJE's MEMS oscillator consists of a MEMS resonator and a programmable analog circuit. JYJE1572 MEMS resonator is built with JYJE's unique MEMS First\*\* process. A key manufacturing step is EpiSeal™ during which the MEMS resonator is annealed with temperatures over 1000°C. EpiSeal™ creates an extremely strong, clean, vacuum chamber that encapsulates the MEMS resonator and ensures the best performance and reliability. During EpiSeal<sup>™</sup>, a poly silicon cap is grown on top of the resonator cavity, which eliminates the need for additional cap wafers or other exotic packaging. As a result, JYJE's MEMS resonator die can be used like any other semiconductor die. One unique result of JYJE's MEMS First and EpiSeal™ manufacturing processes is the capability to integrate JYJE's MEMS die with a SoC, ASIC, microprocessor or analog die within a package to eliminate external timing components and provide a highly integrated, smaller, cost-effective solution to the customer.

#### **Frequency Stability**

The JYJE1572 oscillator is Factory trimmed to 32.768 kHz at room temperature and internally compensated over temperature. The result is a very accurate oscillator at room temperature and over temperature. Unlike quartz crystals that have a classic tuning fork parabola temperature curve with a 25°C turnover point with a 0.04 to 0.06 ppm/°C<sup>2</sup> temperature coefficient, the JYJE1572 error is corrected over temperature with an active temperature correction circuit. The result is <±50 ppm frequency variation over the -40°C to +85°C temperature range.

When measuring the output frequency of JYJE1572 with a frequency counter, it is important to make sure the counter's gate time is >100 ms. Shorter gate times may lead to inaccurate measurements.



### **Typical Operating Curves**

(T<sub>A</sub> = 25°C, Vdd = 1.8V, unless otherwise stated)

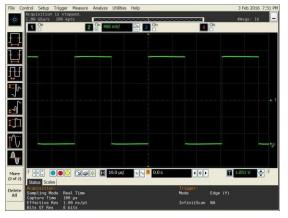


Figure 3. LVCMOS Output Swing (Vdd=1.8V)

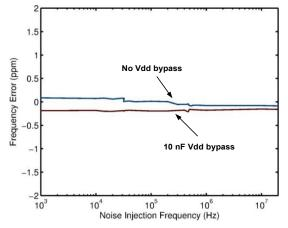


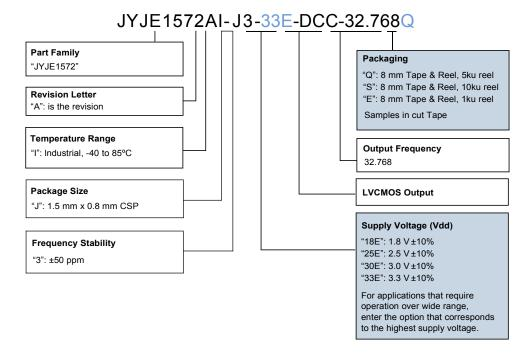
Figure 4. Power Supply Noise rejection (PSNR)

### **Manufacturing Guidelines**

- 1) No Ultrasonic or Megasonic cleaning: Do not subject JYJE1572 to an ultrasonic or megasonic cleaning environment. Permanent damage or long term reliability issues may occur.
- 2) Applying board-level underfill and overmold is acceptable and will not impact the reliability of the device.
- 3) Reflow profile, perJESD22-A113D.
- 4) The JYJE1572 CSP includes a protective, opaque polymer top-coat. If the JYJE1572 will see intense light, especially in the 1.0-1.2µm IR spectrum, we recommend a protective "glob-top" epoxy or other cover to keep the light from negatively impacting the frequency stability.
- 5) For additional manufacturing guidelines and marking/tape-reel instructions.



# **Ordering Information**



#### Table 4. Revision History

Version	Release Date	Change Summary
0.9	01/24/2018	Preliminary Release